SUNNY TRIPOWER X 12 / 15 / 20 / 25 powered by ennexOS





Integrated system manager

- Monitoring and control for up to 5 inverters (max. 135 kVA) included
- Direct access to Sunny Portal powered by ennexOS
- SMA Dynamic Power Control

Safety included

- SMA ArcFix arc-fault circuit interrupter
- DC overvoltage protection
- Simplified grid and PV system protection

Maximum yields

- Yield increase through integrated SMA ShadeFix
- I-V generator diagnostics
- Direct selling with SMA SPOT
- SMA Smart Connected

More flexibility

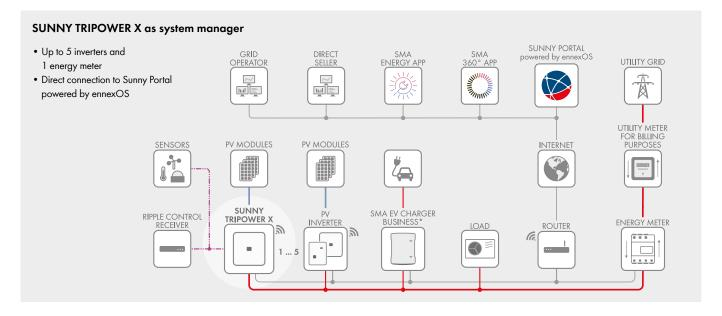
- 3 MPP trackers
- High input current for highperformance PV modules
- Modular design allowing expansion for future energy management functions

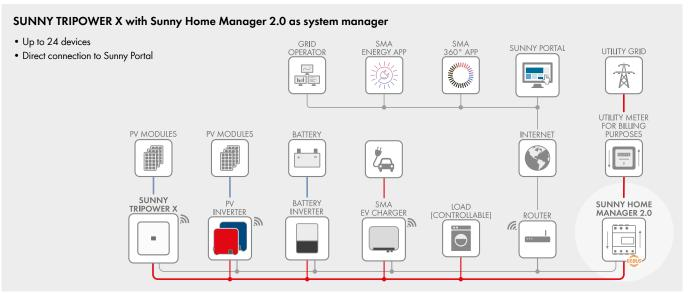
SUNNY TRIPOWER X 12 / 15 / 20 / 25

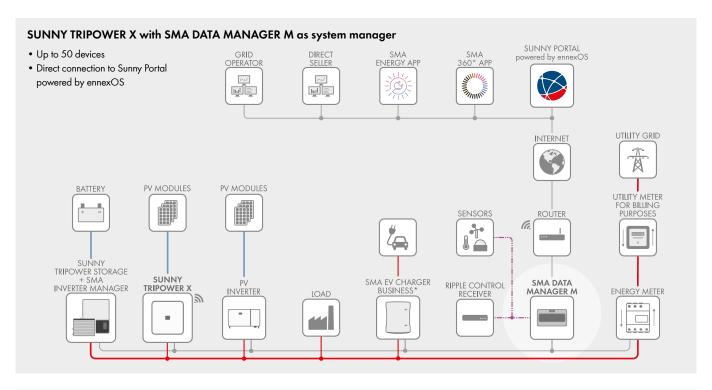
Integrated intelligence for future-proof system design

The new Sunny Tripower X is the innovative system solution for commercial and large home PV systems. The integrated System Manager function with direct access to Sunny Portal powered by ennexOS monitors up to five SMA inverters and one energy meter. This enables the dynamic closed-loop control of active and reactive power via SMA Dynamic Power Control. Thanks to the wide input voltage range and the high input current capability, it is compatible with the latest generation of high-performance PV modules. The innovative enclosure design ensures efficient cooling of the electronic components and thus guarantees maximum lifetime of the Sunny Tripower X.

Commissioning can be performed quickly and easily as well as centrally for all devices in the system. During operation, users benefit from integrated software solutions: SMA ShadeFix increases PV yields even in the event of partial shading, while SMA ArcFix detects electric arcs effectively and can reliably reduce the risk of fire.







Technical Data	Sunny Tripower X 12	Sunny Tripower X 15	Sunny Tripower X 20	Sunny Tripow X 25
Input (DC)				
Max. PV array power	18000 Wp, STC	22500 Wp, STC	30000 Wp, STC	37500 Wp, ST
Max. input voltage			00 V	
MPP voltage range	206 V to 800 V	275 V to 800 V	340 V to 800 V	430 V to 800
Rated input voltage		57	'O V	
Min. input voltage / initial input voltage	150 V / 188 V			
Max. input current per MPP tracker	24 A			
Max. short-circuit current per MPP tracker	35 A			
Number of independent MPP trackers / strings per MPP tracker	3 / 2			
Output (AC)				
Rated power (at 230 V, 50 Hz)	12000 W	15000 W	20000 W	25000 W
Rated apparent power / max. apparent power	12000 VA / 12000 VA	15000 VA / 15000 VA	20000 VA / 20000 VA	
Nominal AC voltage	220 V / 380 V; 230 V / 400 V ; 240 V / 415 V			
	176 V to 275 V / 304 V to 477 V			
Voltage range	50 Hz / 44 Hz to 56 Hz			
Grid frequency / range	60 Hz / 54 Hz to 66 Hz			
Rated grid frequency / rated grid voltage	50 Hz / 230 V			
	17 4 4 / 24 4 4			2424/244
Rated output current / max. output current	17.4 A / 36.6 A	21.7 A / 36.6 A		36.2 A / 36.6
Feed-in phases / AC connection	3 / 3-(N)-PE			
Power factor at rated power / adjustable displacement power factor	1 / 0.8 overexcited to 0.8 underexcited			
Harmonic (THD)		< ;	3 %	
Efficiency				
Max. efficiency / European efficiency*	98.3 % / 97.7 %*	98.3 % / 97.7 %*	98.3 % / 97.9 %*	98.3 % / 98.0
Protective devices				
Input-side disconnection point			•	
Ground fault monitoring / grid monitoring	• / •			
DC reverse polarity protection / AC short-circuit current capability	• / •			
All-pole sensitive residual-current monitoring unit			•	
Protection class (according to IEC 62109-1) / overvoltage category (according to IEC 62109-1)	I / AC: III; DC: II			
Arc-fault circuit interrupter (AFCI) / I-V generator diagnostics	● / ●**			
DC surge arrester (type 2, type 1/2)			0	
General data			-	
	700	/740 /044	- /20 7:- /20 0:- /1/) F : \
Dimensions (W/H/D)	728 mm / 762 mm / 266 mm (28.7 in / 30.0 in / 10.5 in) 35 kg (77 lbs)			
Weight	-25°C to +60°C (-13°F to +140°F)			
Operating temperature range				
Noise emission, maximum (1 m)	< 65 db(A)			
Self-consumption (night)	<5 W			
Topology / cooling concept	No galvanic isolation / OptiCool			
Degree of protection (according to IEC 60529)	IP65			
Climatic category (according to IEC 60721-3-4)		4k	(26	
Max. permissible value for relative humidity (non-condensing)		10	0 %	
Features / functions / accessories				
DC connection / AC connection		SUNCLIX / spri	ng-cage terminal	
LED display (Status / Fault / Communication)		· •	•	
Interface: Ethernet / Wi-Fi / RS485		• (2 ports)	/●/○**	
Data protocols: SMA Modbus / SunSpec Modbus / Speedwire	• / • / •			
Multi-function relay / slot for expansion module	● / ● (1 port)			
Number of digital inputs	6			
· '				
Mounting type	Wall mounting			
SMA ShadeFix / Integrated Plant Control / Q on Demand 24/7	• / • / •			
Off-grid capable / SMA Hybrid Controller compatible	•/•			
Warranty: 5 / 10 / 15 / 20 years	•/0/0/0			
Certificates and approvals (more available upon request)	VDE AR	-N 4105/4110:2018, E	N 50549-1/-2:2018, C	E, UKCA
System manager function				
Total number of supported devices - of which:	6			
Maximum number of supported SMA inverters	5			
Maximum number of supported energy meters	1			
Maximum nominal system power of PV inverters (nominal AC power)	135 kVA			
Centralized commissioning of all devices in the system	133 KVA			
Remote parameterization of SMA devices with Sunny Portal powered by			•	
ennexOS				
Direct selling via SMA SPOT (Germany)	•			
SMA Dynamic Power Control (e.g., zero export / Q(U))	0			
Type designation	STP 12-50	STP 15-50	STP 20-50	STP 25-50

Accessories



SMA Sensor Module MD.SEN-40



SMA RS485 modules MD.485-40



DC surge arrester (Type I+II): DC_SPD_KIT7_T1T2 (Type II): DC_SPD_KIT6-10



DC terminal cover DC-TERM-COVER



SMA ShadeFix - Intelligent energy yield optimization

Established product features and integrated software solutions will provide yield optimization throughout the system's entire service life. Even in the shade. SMA ShadeFix is a proprietary inverter software that optimizes energy yield in nearly every situation. SMA Smart Connected inverter monitoring offers enhanced safety by detecting errors at an early stage and automatically reporting them to the installer.



SMA ArcFix - Effectively preventing electric arcs

The arc-fault circuit interrupter (AFCI) effectively detects possible electric arcs in the PV system and the inverter stops feed-in operation before a fire can develop. SMA was one of the pioneers when AFCIs were introduced in the U.S. and has kept steadily improving this solution over the last decade. We will be equipping all our string inverters worldwide with our AFCI solution SMA ArcFix in the future. In this way, we will consistently raise the already high safety standard of PV systems yet further.



SMA Smart Connected - Proactive communication in the event of faults

SMA Smart Connected* allows you to monitor your inverter via the SMA Sunny Portal for free. If an inverter fails, SMA will proactively inform the system operator and the installer. This saves valuable working time and costs.

With SMA Smart Connected, the installer benefits from rapid diagnostics by SMA. This allows the installer to rectify the fault quickly and offer customers a range of additional and highly attractive services.

 * For details, see document "Description of Services - SMA SMART CONNECTED"